

Fulflo® FP Model Cartridge **Filter Vessels Designed for Economical Liquid Filtration**

The FP Filter Vessel Series is designed for use with the Fulflo[®] Flo-Pac[®] 718 and 736 Pleated Filter Cartridge Series.

Applications

Process Water Coatings Lubricants Coolants Cutting Oils Solvents EDM

Fulflo® FP Filter Vessels

- Carbon Steel
- 304L Stainless Steel

Multi-Cartridge Filter Vessel Series



Features and Benefits

- Single O-ring design closure assures quick, positive cover sealing.
- Swing bolts with evenuts for fast, easy opening and closing of cover.
- Maximum design pressure is 150 psi (10.3 bar) at 450°F* (232°C) and 200 psig at 100°F (38°C) plus full vacuum.
- Buna-N O-ring standard with EPR, Viton** and fluoropolymer available.

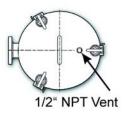
- ASME Code UM stamp is standard (U stamp is optional).
- Threaded vent and drain connections.
- Adjustable leg height.
- Threaded or flanged inlet and outlet options.
- Side inlet, bottom outlet and crevice-free welded design provide a smooth interior for easy wash-out and cleaning.

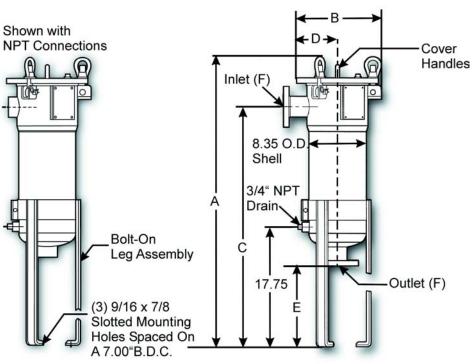
Process Filtration Division

Bulletin C-3160 Eff. 8/97, Rev. 08/02 © 2000 Parker Hannifin Corporation All Rights Reserved Page 1 of 2

WARNINGI FAILURE OR IMPROPER SELECTION OR IMPROPER USE OF THE PRODUCTS AND/OR SYSTEMS DESCRIBED HEREIN OR RELATED ITEMS CAN CAUSE DEATH, PERSONAL INJURY AND PROPERTY DAMAGE. This document and other information from Parker Hannific Corporation, its subsidiaries and authorized distributors provide product and/or system options for further investigation by users having technical expertise. It is important that you analyze all aspects of your application and review the information concerning the product system in the current product catalog. Due to the variety of operating conditions and applications for these products or systems, the user, through its own analysis and testing, its solely responsible for making the final selection for the products and systems and assuring that all performance, safely and warning requirements of the application are met. The products described herein, including without limitation, product features, specifications, designs, availability and pricing, are subject to change by Parker Hannifin Corporation and its subsidiaries at any time without notice.

माता





Design Specifications

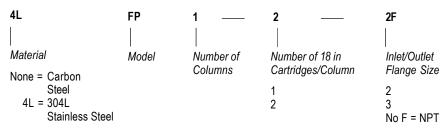
Model	No. & Length of Cartridges <i>(in)</i>	Typical Aqueous Flow [†] <i>(gpm)</i>	Dimensi A	ons <i>(in)</i> B	с	D	E	F	Shipping Weight <i>(Ibs)</i>	Volume <i>(gal)</i>
FP1-1-2	(1) 18	50	42.56	12.25	35.13	5.75	13.19	2 NPT	112	5.5
FP1-1-2F	(1) 18	50	42.56	14.50	35.13	8.00	12.00	2 NPS	120	5.5
FP1-2-2	(2) 18	100	60.56	12.25	53.13	5.75	13.19	2 NPT	132	9.6
FP1-2-2F	(2) 18	100	60.56	14.50	53.13	8.00	12.00	2 NPS	140	9.6
FP1-2-3F	(2) 18	100	60.56	14.50	53.13	8.00	11.75	2 NPS	150	9.6

(F) NPS - ANSI Class 150# Slip-On Flanges

(F) NPT - ANSI Class 300# Threaded Couplings

⁺ Actual rate is dependent on fluid viscosity, micron rating, contaminant and media type. Consult flow charts for each application.

Ordering Information



 * Operating temperature limited to 250°F (121°C) by standard Buna-N O-ring and exterior paint on carbon steel models. Optional O-ring materials are available.
** A trademark of E. I. du Pont de Nemours & Co.

Bulletin C-3160 Page 2 of 2

Process Filtration Division

Parker Hannifin Corporation Process Filtration Division 6640 Intech Boulevard Indianapolis, Indiana 46278 Toll Free 1-888-C-FULFLO (238-5356) Telephone (317) 275-8300 Fax (317) 275-8410 http://www.parker.com

